Enclosure 1

REFERENCE IMAGES FOR OTR ARRANGEMENTS



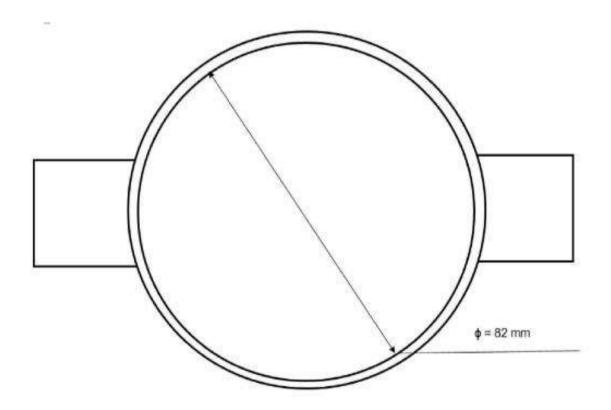
Picture 1 - Ship's Brow (Length - 40 feet with roller on both ends)



Picture 2 – Yokohoma Fender (Approx Diameter – 6.5 m)




Picture 3 - Fresh Water Coupling: Female End




Picture 4 – Fresh Water Coupling: Female End Dimensions

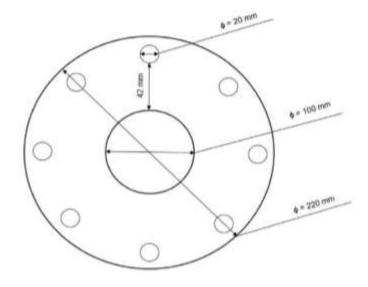
8



<u>Picture 5 – Fresh Water Coupling Male End – Image and Dimensions</u>

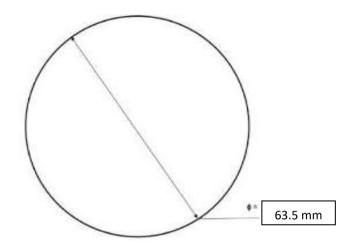


Picture 6 - Fuel Coupling (Type A): Front View (Left) and Side View (Right)



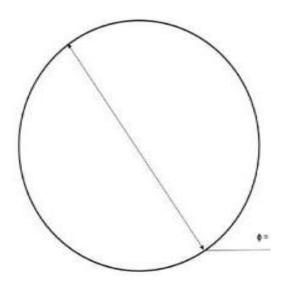
Picture 7 – Fuel Coupling (Type A): Dimensions





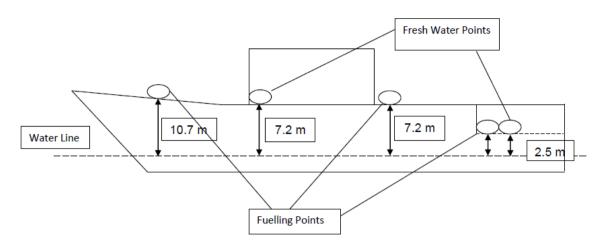
Picture 8 – Fuel Coupling (Type B) Male End: Image and Dimensions





Picture 9 - Fuel Coupling (Type C) Male End: Image and Dimensions

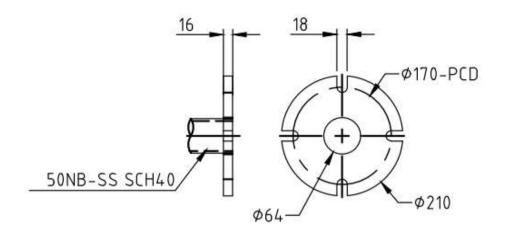
76.2 mm



Picture 10 - Disposition of Fueling and Fresh Water Points Onboard



Picture 11 – Standard Discharge Connection for Sullage



IMO INTERNATIONAL SHORE CONNECTION DETAIL A

Picture 12 - Standard Discharge Connection for Sullage